Sign-in to your account and explore the student profile Dashboard

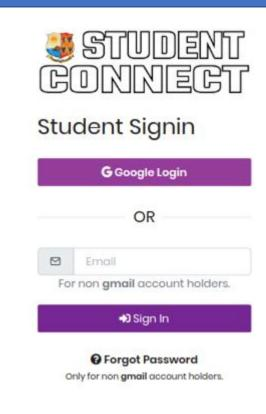
- Login to student connect portal (*https://www.studentconnect.edu.in/*) and update your profile, academic and personal data which will be used for progress evaluation.
- Use your registered email id and mobile no which is used during admission process.
- Use student connect portal to get updates/notifications from college.
- Any issues use ticket raise system or mail your queries to studentconnect@staloysius.edu.in.

Please Note:

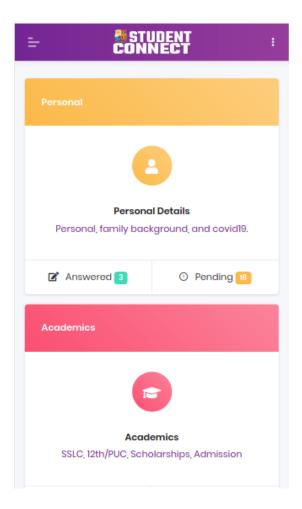
Filling all the details is Mandatory and select the correct answers, these details collected here will be kept confidential and used to map your progress in St Aloysius College.

Login

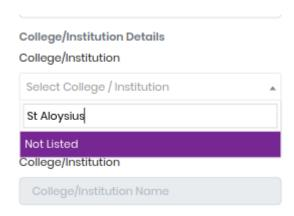
- Use registered E-mail that you had given during your admission process.
- For google login press the google login button and proceed.
- For other Email ID (Non-Gmail users) type your email in the text box provided and click sign in.
- An **OTP** will be sent to the email and given phone number for verification.



This is your dashboard where you have to fill your Personal details, Academic Details etc by clicking on the appropriate section which will have a set of questions.



If your College Name or Institution is not in the list, select **Not listed** and then you can search for your College Name and Google Maps Automatically Popup Institution name with full address.



Please Note

- Any Point of time if you face any issues, kindly raise a ticket, or write to us studentconnect@staloysius.edu.in
- We will rectify your problems and solve it and respond to your ticket.